

PO Box 15644, San Antonio, TX 78212 Phone: (210)227-0295Fax:(210)227-7879

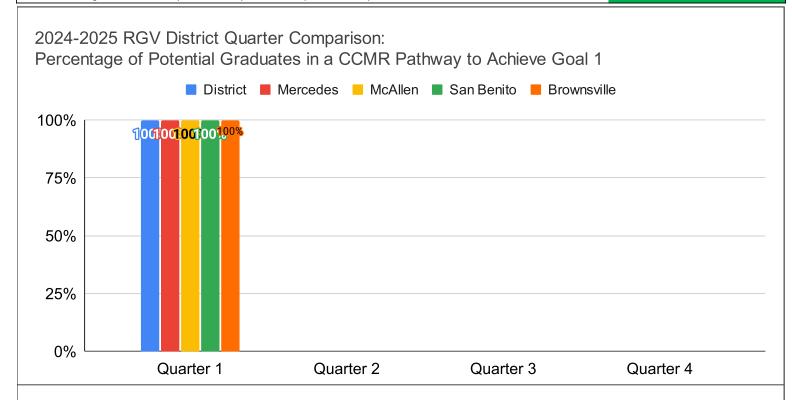
www.trlumphpublicschools.org

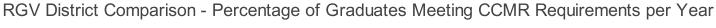
Board Quarterly Monitoring Report for Triumph Public High Schools Rio Grande Valley (108804)

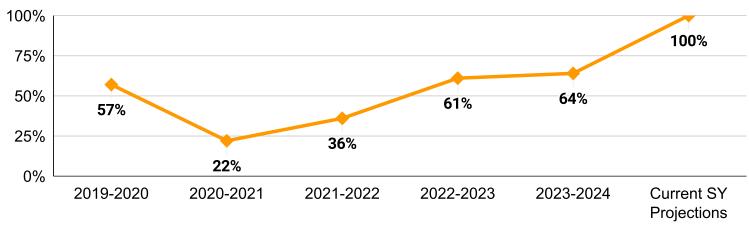
Goal 1: The percentage of graduates who will achieve college, career, or military readiness will increase from 22% (2021) to 70% by November 2026.

Board Set Targets: 2022: 35% | 2023: 42% | 2024: 60% | 2025: 65% | 2026: 70%

Exceeding Targets







Percentage of Potential Graduates in a CC	MR Pathway	to Achieve Go	oal 1	
В	2026 Board Set Target Board Set Targets 2025 Board Set Target			70% 65%
TPHS Rio Grande Valley District (10	08804)			100%
TPHS RGV Mercedes (10880400	01)			100%
TPHS RGV McAllen (108804002)				
TPHS RGV San Benito (108804003)				100%
TPHS RGV Brownsville (1088040	004)			100%
TPHS RGV District Student Group	s Current Per	formance		
GPM 1.1: The percent of students reaching the threshold for college ready will increase from 7% to 31% by November 2026. GPM 1.2: The percent of students reaching the threshold for career ready will increase from 7% to 50% by November 2026. GPM 1.3: The percent of students reaching the threshold for military ready will increase	Qua GPM 1.1 College Ready	GPM 1.2 Career Ready	GPM 1.3 Military Ready	TPHS Military Prep.
from 0% to 7% by November 2026.	000/	450/	⊐ 0/	
Board Set Targets	28%	45%	7%	NA
All Students	49%	97%	1%	0%
Hispanic	49%	97%	1%	0%
Special Education (SPED)	75% 47%	95% 400%	1%	0%
English Learner/Emergent Bilingual (EL/EB) Economically Disadvantaged (Eco. Dis)	48%	100% 98%	1%	0% 0%
Non-Continuously Enrolled (NCE)	48%	95%	1% 1%	0%
, , ,				U%
TPHS RGV Mercedes (108804001) Campus Sti			e (November 9, 20	24)
GPM 1.1: The percent of students reaching the threshold for college ready will increase from 7% to 31% by November 2026. GPM 1.2: The percent of students reaching the threshold for career ready will increase from 7% to 50% by November 2026. GPM 1.3: The percent of students reaching the threshold for military ready will increase from 0% to 7% by November 2026.	GPM 1.1 College Ready	GPM 1.2 Career Ready	GPM 1.3 Military Ready	TPHS Military Prep.
Board Set Targets	28%	45%	7%	NA
All Students	100%	100%	3%	0%
Hispanic	100%	100%	3%	0%
Special Education (SPED)	100%	100%	3%	0%
English Learner/Emergent Bilingual (EL/EB)	100%	100%	3%	0%
Economically Disadvantaged (Eco. Dis)	100%	100%	3%	0%
Non-Continuously Enrolled (NCE)	100%	100%	3%	0%
TPHS RGV McAllen (108804002) Campus Stu	dent Groups	Current Perfo	rmance	
GPM 1.1: The percent of students reaching the threshold for college ready will increase from 7% to 31% by November 2026. GPM 1.2: The percent of students reaching the threshold for career ready will increase from 7% to 50% by November 2026. GPM 1.3: The percent of students reaching the threshold for military ready will increase from 0% to 7% by November 2026.	Qua GPM 1.1 College Ready	GPM 1.2 Career Ready	GPM 1.3 Military Ready	TPHS Military Prep.
Board Set Targets	28%	45%	7%	NA
All Students	79%	98%	0%	0%
Hispanic	79%	98%	0%	0%
Special Education (SPED)	100%	100%	0%	0%
English Learner/Emergent Bilingual (EL/EB)	79%	98%	0%	0%
Economically Disadvantaged (Eco. Dis)	83%	100%	0%	0%
Non-Continuously Enrolled (NCE)	79%	98%	0%	0%
TPHS RGV San Benito (108804003) Campus St	•		ormance e (November 9, 20	24)
GPM 1.1: The percent of students reaching the threshold for college ready will increase rom 7% to 31% by November 2026. GPM 1.2: The percent of students reaching the threshold for career ready will increase rom 7% to 50% by November 2026. GPM 1.3: The percent of students reaching the threshold for military ready will increase rom 0% to 7% by November 2026.	GPM 1.1 College Ready	GPM 1.2 Career Ready	GPM 1.3 Military Ready	TPHS Military Prep.
Total 676 to 776 by November 2020.				
Board Set Targets	28%	45%	7%	NA

Hispanic	8%	92%	0%	0%
Special Education (SPED)	100%	92%	0%	0%
English Learner/Emergent Bilingual (EL/EB)	8%	100%	0%	0%
Economically Disadvantaged (Eco. Dis)	7%	94%	0%	0%
Non-Continuously Enrolled (NCE)	15%	85%	0%	0%
TPHS RGV Brownsville (108804004) Campus S	tudent Group	s Current Per	formance	
GPM 1.1: The percent of students reaching the threshold for college ready will increase from 7% to 31% by November 2026. GPM 1.2: The percent of students reaching the threshold for career ready will increase from 7% to 50% by November 2026. GPM 1.3: The percent of students reaching the threshold for military ready will increase from 0% to 7% by November 2026.	Quarter 1 Performance (November 9, 2024)			
	GPM 1.1 College Ready	GPM 1.2 Career Ready	GPM 1.3 Military Ready	TPHS Military Prep.
Board Set Targets	28%	45%	7%	NA
All Students	8%	98%	0%	0%
Hispanic	8%	98%	0%	0%
Special Education (SPED)	0%	89%	0%	0%
English Learner/Emergent Bilingual (EL/EB)	0%	100%	0%	0%
Economically Disadvantaged (Eco. Dis)	0%	98%	0%	0%

^{*}TPHS Military Preparedness was calculated by counting the number of graduating seniors that have competed the ASVAB test or met with a recruiter at least once during the 2024-2025 school year.

0%

97%

0%

0%

Color Key				
Meets or Exceeds Set Targets	Approaches Set Targets	Does Not Meet Set Targets		

The plan moving forward into next Quarter is to:

Non-Continuously Enrolled (NCE)

- Professional Development: Organize training sessions for district-level CCMR staff, SFSCs, and campus principals. Topics include CCMR coding, supporting diverse postsecondary pathways, A-F Accountability System, and leveraging data for student engagement.
- Academic Counseling: Work with 11th and 12th-grade students to create individualized success plans based on their CCMR pathways, ensuring
 each student has access to pathway-aligned resources, such as college fairs, internships, or mentorships.
- Implement Regular PEIMS Data Audits: Conduct monthly audits of PEIMS data to ensure accurate coding of student data related to CCMR point
 acquisition, and provide training session for staff on proper coding procedures.
- Gather and Analyze Student Interest Data: Distribute interest surveys to students, hold focus groups, and analyze Quarter 1 CCMR participation data to align programs with student interests.
- TSI Rollout: Continue implementing TPHS TSI Rollout Plan to capture 12th grade student data.
- Explore Options for 2025-2026: Based on student interest data and CCMR program participation, consider refining or expanding CCMR pathways to include emerging fields or high-demand career options relevant to the local economy.